

POWERVIEW®

Designed to be Used on Mechanical & Electronic Engines

User Configurable Out-of-the-Box

Set Point Alarm & Shut-down Control

CAN J1939 Communications



CONFIGURABLE, MULTIFUNCTION DISPLAYS FOR ELECTRONIC AND MECHANICAL ENGINES

Whether you have an electronic or mechanical engine, the PowerView 380 display is the answer. It features a robust, multifunction display for advanced monitoring of both types of engines.

The PV380 display monitors multiple engine and machine parameters on an easy-to-read 3.8-inch (97 mm) QVGA monochrome LCD. The displays are capable of handling sophisticated engine diagnostics as well as basic engine alarm/shutdown.

The display provides an out-of-the-box solution for

your system. The PV380 can easily be programmed on site with its intuitive screens and sturdy push buttons. Mount anywhere with available accessory bracket.

AVAILABLE AS A PANEL SOLUTION



Murphy's MLC380 control panel incorporates all the power and functionality of the PowerView[®] 380 in a panel solution for most any engine-driven application.

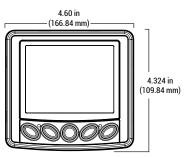
FOR MORE INFORMATION ABOUT MLC380, VISIT: ENOVATIONCONTROLS.COM/MLC380

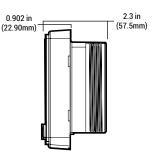
ENOVATIONCONTROLS.COM/PV380

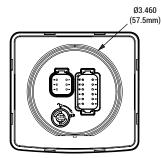
POWERVIEW[®] PV380

PV380 DIMENSIONS

Please visit our Help Center for MLC380 dimensions







PV380 SPECIFICATIONS

DISPLAY		
SCREEN SIZE	3.8 inches	
ТҮРЕ	Monochrome transflective LCD with white LED backlight, heater and real-time clock	
RESOLUTION	320 x 240	
HARDWARE		
KEYPAD	5 tactile pushbuttons	
ALARMS	 Red LED, warning Amber LED, warning Setpoint triggered output for external piezo buzzer or shut- down relay 	
CONNECTORS	Deutsch DT Series 6 and 12 pin	
COMMUNICATION		
CAN	(1) CAN 2.0B, J1939 Protocol; Proprietary Messaging	
SERIAL	RS-485	
ELECTRICAL		
OPERATINGVOLTAGE	6-36 VDC; reverse polarity protected	
INPUTS	(4) Resistive analog (3) Analog: 0-5V, 4-20mA analog or digital (1) Frequency 2-10,000Hz, 3.6-120VAC	
OUTPUTS	(2) 500mA; switched low-side	

ENVIRONMENTAL		
OPERATINGTEMPERATURE	-40°C to 85°C (-40° to 185°F)	
STORAGE TEMPERATURE	-40°C to 85°C (-40° to 185°F)	
PROTECTION	IP66 and 67	
VIBRATION	7.86g random vibe (5-2,000Hz)	
SHOCK	±50G in 3 axes	
EMC/EMI	2004/108/EC, 2006/95/EC directives EN61000-6-4:2001 (emission) EN61000-6-2:2001 (immunity) EN 50121-3-2 and EN 12895	
SAE	J1113/2, 4, 11, 12, 21, 24, 26 and 41	

MLC380 SPECIFICATIONS

HARDWARE	
CONNECTORS	Electronic: 21-way Deutsch Mechanical: 15 way amp / 10 way amp / no connector with blunt cut harness
DIMENSIONS	Electronic MLC380: 9.39"X7.04"X4.95" (238 X 179 X 126 mm) Mechanical MLC380: 7.16"X8.33" X 495" (182X212X126 mm)

▲ WARNING: This product can expose you to chemicals including lead, which is known to the State of California to cause cancer. For more information, go to www.P65Warnings.ca.gov

FOR MODEL & PART INFORMATION

FORMANUAL&SUPPORTDOCUMENTS

FOR SUPPORT & WARRANTY

ENOVATIONCONTROLS.COM/PV380 & ENOVATIONCONTROLS.COM/MLC380

SUPPORT.ENOVATIONCONTROLS.COM

ENOVATIONCONTROLS.COM/SUPPORT

SALES CONTACT



CONTACT

sales@enovationcontrols.com
 +1 918.317.4100
 www.enovationcontrols.com

CORPORATE HEADQUARTERS 5311 S 122nd E Ave Tulsa, Oklahoma, USA 74146

United States • United Kingdom • India • China



FM 28221 (Tulsa, OK-USA) FM 29422 (UK)