

Industrial battery chargers, power supplies and controls.

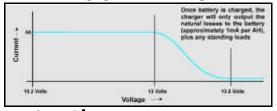
# **Enclosed SM2 160 Range of Automatic Battery Chargers**



# **Description**

The SM2 160 is a highly efficient high performance charger. The very smooth output is configured for accurate fast charging and optimum battery life and reliability. The charger is designed to cater for continuous float charging and standby battery applications. Due to its very smooth output (< 1% ripple) the charger is suitable for sealed or vented batteries. e.g. Nickel Cadmium (NiCd), Lead acid, sealed and vented, and Plante cells. The wide input voltage range, from 95-277VAC allows the charger to be used with all common single phase voltages with no adjustment. Switch mode technology is a major advance in power supply and battery charger design. Giving low heat dissipation compact low weight design and ease of panel installation via din rail. Utilising the benefits of switch mode, the charger will give a constant current output up to its knee point (13 Volts on 12 Volt LA) and then ramp down to its float voltage (see graph below). This gives the optimum charge time to ensure that the battery voltage is maintained at the precalibrated float level, whilst supplying any additional standing load current up to a specified maximum.

#### Charging current vs voltage



#### Boost option

A 'boost' mode of operation provides increased voltage output. Selection of boost mode is via two terminations, allowing activation by a time delay relay or switch. A calibration table overleaf shows details of float and boost voltages.

# Charge fail relay

A self diagnostic 'charge fail' circuit and relay output is provided as standard. The volt free relay de-energises in the event of a charging fault.

Electrical connection of the AC supply, DC output and charge fail relay are via spring clamp terminals.

- High rate duty float charging:
  12A @ 12V 6A @ 24V output
- Fully automatic charge regulation
- Stainless steel enclosure with ammeter indication
- Charge fail relay output
- Optional boost mode

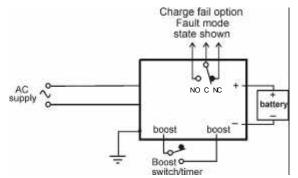
# **Product Specification**

Power Supply:		
nominal operating voltages	95-277VAC	
nominal operating frequency	47-400Hz	
DC Charge Output:		
output current ADC	6 12	
nominal voltage VDC	24 12	
line regulation	< 1%	
load regulation	< 1%	
output ripple	< 1%	
float / boost voltages	see table overleaf	
Charge Fail Output:		
relay type	volt free SPDT contacts relay de-energised on fault	
contact rating	1A @ 30VDC (resistive load)	
General:		
operating temperature overall dimensions (w x h x d)	-10 to +55°C 140mm x 270mm x 115mm (5.5" x 10.6" x 4.5")	
weight EMC emission / immunity	0.8Kg (1.7lbs) EN 58801-2 / EN50082-2	

# Warranty

A one year limited warranty on materials and workmanship is given with this product. Details are available upon request.

## **Electrical connection**



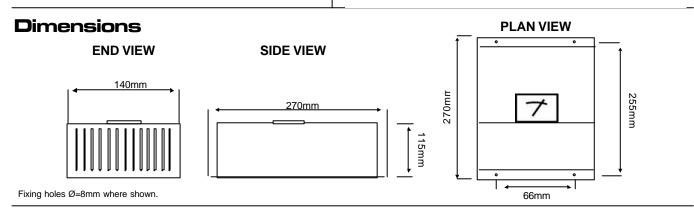
#### Notes:

- 1) battery output is isolated from chassis
- 2) chassis must be connected to a low impedance earth

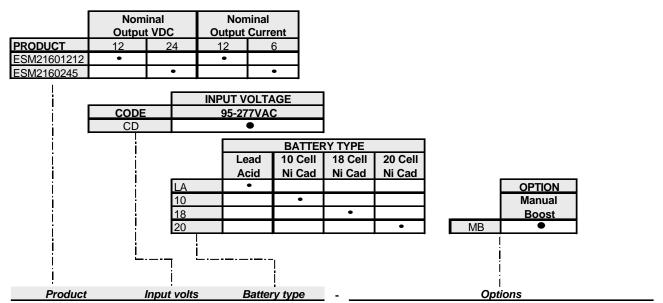
### **Calibration**

Battery t	уре	float volts (VDC)	boost volts (VDC)
12V	Lead Acid (6 cells)	13.6	14.1
	Ni-Cd (10 cells)	14.1	16.0
24V	Lead Acid (12 Cells)	27.2	28.2
	Ni-Cd (18 Cells)	25.38	28.8
	Ni-Cd (20 Cells)	28.2	32.0

The above are factory standard settings, specials are available on request.



#### How to order When ordering, please specify:-



The above 3 part number codes must be filled in to complete your order.

Insert options when required, if no options are required, leave empty.

#### ESM21601212 CD

LA MB

The above example shows the order code for an enclosed 95-277V,AC input, 12V@12A,DC output charger, calibrated for a vented lead acid battery, and with manual boost option.

#### Computronic Controls Ltd

41 - 46 Railway Terrace Nechells. Birmingham, B7 5NG United Kingdom Tel +44 121 327 8500 Fax +44 121 327 8501

email: sales@computroniccontrols.com web: www.computroniccontrols.com